R Daiwa Roynet Hotel SHIMBASHI

Shimbashi is the best place for business as well as pleasure.


A hotel located in the heart of the capital, where you can relax and feel comfortable.

A 3-minute walk from the Hibiya Exit of JR Shimbashi Station and a 2-minute ride to JR Tokyo Station on the Yamanote Line From Yurikamome Shimbashi Station, located a 6-minute walk from the hotel, there's a direct connection to the Tokyo Bay area including Odaiba and Toyosu.


Daiwa Roynet Hotel SHIMBASHI would like to serve as your base in the center of the capital, whether your trip is for sightseeing or business.



タイワロイネットホテル 新橋







Standard Single Room (13m²)



Standard Double Room (13m2)

Facilities and amenities

Free high-speed Internet (Wi-Fi)

Duvet / Liquid crystal display television set / Energy-saving system / Refrigerator (empty) / Air purifier with humidifier / Safe / Trouser press / Hair dryer / Bidet-style toilet seat / Charger for mobile devices / Electric kettle / Free satellite channels / VOD (Video on demand) / Hair shampoo / Hair rinse / Body soap / Face and hand soap / Fabric deodorizer / Toothbrush and toothpaste / Shoehorn / Shoe polisher / Clothes brush / Hangers / Bath towel / Face towel / Bath mat / Nightwear / Washable slippers

Amenities for ladies (available at the front desk) / Amenities for kids (available at the front desk)

Standard Twin Room (23m²)



Lady's Single Room (13m²) *We have a ladies' area.

We also have ladies' twin rooms (23m²) and universal twin rooms (24m²).

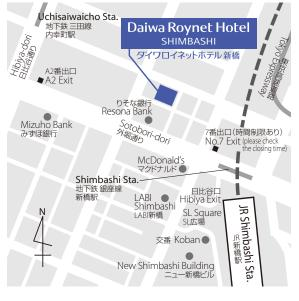
(195 rooms in total)

Facilities and services

Rental computer (JPY880 per night, including tax) / Copy and fax services (subject to fees) / Parcel delivery service / Vending machine / Laundromat / Ice / Microwave / Auto adjustment machine / AED / Evacuation chair / Wheelchair







- 1) About a 3-minute walk from the Hibiya Exit of JR Shimbashi Station.
- 2) About a 2-minute walk from No.7 Exit of subway Shimbashi Station on the Tokyo Metro Ginza Line and the Toei Asakusa Line.
- 3) About a 2-minute walk from the A2 Exit of Uchisaiwai-cho Station on the Toei Mita Line.
- 4) About a 4-minute walk from Shimbashi Station on the Yurikamome Line.
- 5) From Haneda Airport: about 30 minutes to Shimbashi Station by Tokyo Monorail to Hamamatsu-cho, then transfer to JR Yamanote Line / Keihin-Tohoku Line.

Hotel parking

Fee: JPY2,000 per night per car (2:00 p.m. to 11:00 a.m. the following day, including tax) Capacity: 14 cars

Vehicle restriction: Maximum height: 2,000 mm; maximum length: 5,030 mm; maximum width: 1,950 mm

- * Available on arrival. We do not accept prior reservations.
- *We will direct you to nearby parking if the parking lot is full, if the height or weight of your car is over limitations, or if your particular type of car is unsuitable.

Local area guide (access from the hotel)

Imperial Palace and its Outer Gardens: About a 15-minute walk

Tokyo Tower: About 10 minutes by public transportation **Kabukiza:** About 3 minutes by public transportation **Tokyo Dome:** About 10 minutes by public transportation **Tokyo International Forum:** About a 15-minute walk

Daiwa Roynet Hotel SHIMBASHI

1-17-2 Shimbashi, Minato-ku, Tokyo 105-0004 Phone 03-3500-5080 Fax 03-3500-5081 https://www.daiwaroynet.jp/shinbashi